

Actuator

61-2602.0/D Distribution by DigiKey









61-2602.0/D Actuator

MOUNTING

Mounting type: Panel mounting

ELECTRICAL CHARACTERISTICS

Electrostatic discharge (ESD): 11 kV

MECHANICAL CHARACTERISTICS

Switching action: Maintained (a) - Rest - Maintained

Switching positions: 3 positions

Switching angle: 90° left / 90° right

Mechanical lifetime: According to DIN/IEC 60512-5-6 and EN/IEC 60947-5-1, 50 000 cycles of

operation

Operating force: 0.025...0.1 Nm snap-action switching element, 0.4 ... 0.16 Nm slow-make

switching element

Operating Travel: ca. $2 \times 90^{\circ}$

Tightening torque: Max. 0.5 Nm

Weight: 0.065 kg

AMBIENT CONDITION

IP Protection: IP40 rear side, according to EN IEC 60529, IP67 front side, according to EN IEC

60529

Operating temperature: $-25 \, ^{\circ}\text{C} \dots + 55 \, ^{\circ}\text{C}$

Storage temperature: $-40 \, ^{\circ}\text{C} \dots + 85 \, ^{\circ}\text{C}$

REACH:	REACH complian
,	112,101.001.101.1

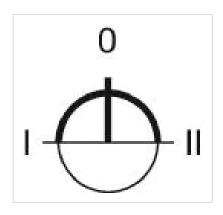
OTHER

Short Description: Actuator, Maintained (a) - Rest - Maintained

Housing material: Plastic, according to UL 94 VO, self-extinguishing

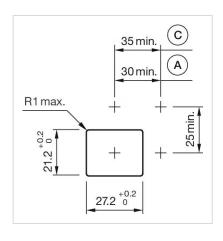
Product attributes: Standard lock: DOM 311

Switching positions:



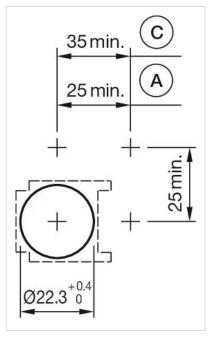
Wiring diagrams:

Mounting cut-outs:



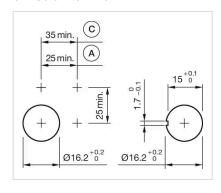
A = Solder/Plug-in terminal 2.8 mm x 0.5 mm

C = Screw terminal



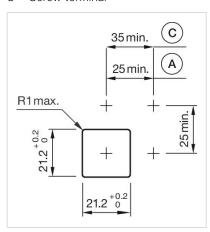
A = Solder/Plug-in terminal 2.8 mm x 0.5 mm

C = Screw terminal



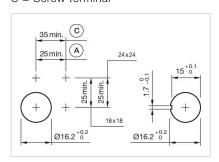
A = Solder/Plug-in terminal 2.8 mm x 0.5

C = Screw terminal



A = Solder/Plug-in terminal 2.8 mm x 0.5 mm

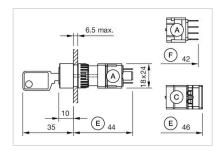
C = Screw terminal



A = Solder/Plug-in terminal 2.8 mm x 0.5 mm

C = Screw terminal

Dimension drawings:

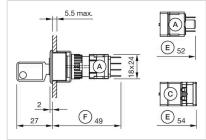


A = Plug-in terminal 2.8 mm x 0.5 mm

C = Screw terminal

E = Slow-make switching element

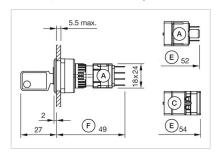
F = Snap-action switching element



 $\label{eq:Absolute} A = \mbox{Plug-in terminal } 2.8 \mbox{ mm x } 0.5 \mbox{ mm} \\ C = \mbox{Screw terminal}$

E = Slow-make switching element

F = Snap-action switching element



A = Plug-in terminal 2.8 mm x 0.5 mm

C = Screw terminal

E = Slow-make switching element F = Snap-action switching element